

DUCTED SWIMMING POOL & INDUSTRIAL DEHUMIDIFIERS CPD 85-135-175

IDEAL FOR HOTEL POOLS, PRIVATE POOLS, THERAPY POOLS AND MORE





# **High-capacity pool**

# dehumidification

Based on its renowned predecessor CDP 75-125-165, this range of ducted pool dehumidifiers offers new controller hardware and control strategies developed to further improve performance, user-friendliness and energy efficiency.

Having been through extensive testing at our inhouse testing facility, the range of ducted CDP dehumidifiers comes delivered in a largely unchanged robust cabinet to facilitate easy replacement of older CDP units where required.

While the exterior might look familiar and unchanged, the interior has been completely upgraded with new technology. The following lays out some of the most significant changes.



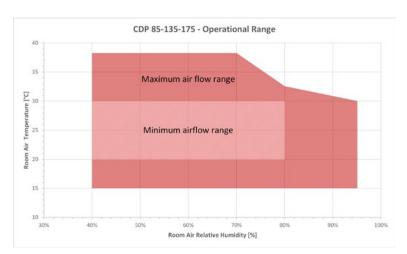




### Constant flow fan capabilities

The new models are designed to maintain a constant volumetric flow rate, with adjustable minimum and maximum setpoints available via the 2.4-inch touch display. The available volumetric flow ranges are as follows: 500-1500 m<sup>3</sup>/h for the 85 model, 1200-2500 m<sup>3</sup>/h for the 135 model, and 1500-3600 m<sup>3</sup>/h for the 175 model.

Figure 1 below shows the operational airflow range, which is consistent across all sizes. Thanks to the centrifugal EC fan, the system can handle increased external pressure drops, making it suitable for longer ductwork and additional air vents or grilles.



### Figure 1

Operational range depending on minimum and maximum airflow of the given unit size.



### New refrigerant - reducing CO2 equivalent by over 95%

To meet the requirements of the EU F-Gas regulation, the new CDP models use refrigerant 454C, which has a GWP of 148 (IPCC, AR4, 2007).

The fin-and-tube condenser has been replaced with a micro-channel condenser. This change reduces the internal volume of the cooling circuit and the overall refrigerant charge, while also improving heat transfer efficiency.



### **Optional internal re-heaters**

The redesigned condenser allows for the inclusion of an internal re-heater, which helps maintain a set room temperature. The internal low-pressure hot water (LPHW) coil can be integrated during installation. An external heating signal from a 230 V relay can control the heating medium for the LPHW coil. Additionally, a 2-way valve and a 230 V on/off actuator are available as accessories.



### Built-in water-cooled condenser (WCC)

The new titanium water-cooled condenser offers improved performance and enhanced durability. When choosing this option, the WCC connections are relocated to the supply air side.



### **Expanded control options**

The new controller offers a range of features and regulation options. The main display shows return air conditions and the operational status of the dehumidifier, with any active errors or alarms displayed immediately. Settings, setpoints, and configurable parameters can be accessed through the menu, including the option to enable external heating or cooling signals. For servicing, live data for all inputs and outputs is available, allowing technicians to clearly monitor dehumidifier variables.

Initial configuration of the ducted CDP must be done via the 2.4-inch touch display, where you can set setpoints, enable heating/cooling, and adjust other settings. After configuration, a Dantherm remote controller can be connected to display room temperature and relative humidity.







The CDP 85-135-175 ducted condensation dehumidifiers are specifically designed for hotel, private, and therapy swimming pool hall dehumidification. They offer a great moisture removal per kWh, high durability, and efficient self-regulation. They are ideal for installation in an adjacent technical room.

All metal parts and internal surfaces are powder coated before assembly and evaporator and condenser coils are made of epoxycoated aluminium. The corrosion protection is in accordance with EN/ISO 12944-2, class C4.

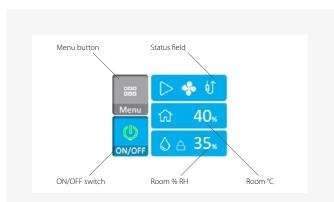
The range is equipped with the Dantherm CC6 controller which comes with an integrated 2.4" touch screen for easy user customisation of setpoints and visualisation of operational variables.

- EC centrifugal constant flow fan
- User specified low and high air volume
- R454C refrigerant with GWP of 148
- Movable inspection access
- Outdoor air inlet possibility (15%) through duct connection
- Supply air duct either horizontally or vertically connected
- Microchannel condenser
- Integrated control of exhaust fan and/or outdoor air damper
- Heat- and cooling demand regulation
- Datalogging and software update via supplied microSD card
- Compact unit designed to suit any plant room configuration Sandwich cover panels with 45mm insulation
- Optional water-cooled condenser
- Three setpoint specified control modes relative, absolute, or dew point
- Modbus RTU (RS485)

| Specifications                             | Units | CDP 85           | CDP 135          | CDP 175           |
|--|-------|------------------|------------------|-------------------|
| Operating temperature range                | °C    | 15-38            | 15-38            | 15-38             |
| Operating relative humidity range          | % RH  | 40-95            | 40-95            | 40-95             |
| Air flow, nominal                          | m³/h  | 1,500            | 2,500            | 3,600             |
| Air flow, range                            | m³/h  | 550-1,500        | 1,200-2,500      | 1,500-3,600       |
| Dehumidification capacity @ 30°C/60% RH    | l/24h | 88               | 155              | 170               |
| Dehumidification capacity @ 20°C/60% RH    | l/24h | 56               | 75               | 100               |
| Dehumidification capacity @ 30°C/60% RH*** | l/24h | 126              | 222              | 261               |
| Specific Energy Consumption (SEC)*         | kWh/l | 0,38             | 0,39             | 0,45              |
| Specific Energy Consumption (SEC)**        | kWh/l | 0,58             | 0,58             | 0,67              |
| Max. external pressure loss                | Pa    | 300              | 350              | 450               |
| R454C gas weight/CO₂ equivalent            | kg/t  | 1,2/0,18         | 1,5/0,22         | 1,7/0,25          |
| Power supply                               | V/Hz  | 230/1ph/50       | 230/1ph/50       | 400/3ph/50        |
|  |       |                  | 400/3ph/50       |                   |
| Power consumption, nominal air flow        | kW    | 1,9              | 3,3              | 4,6               |
| Current, max.                              | A 8,8 | 8.8              | 16,1             | 9,1               |
| current, max.                              |       | 0,0              | 5,7              |                   |
| @ 20°C/60%                                 | kW    | 1,3              | 1,9              | 2,6               |
| @ 30°C/60%                                 | kW    | 1,4              | 2,8              | 3,2               |
| Maximum                                    | kW    | 1,9              | 3,3              | 4,6               |
| Product size (w x d x h)                   | mm    | 1155 x 725 x 650 | 1300 x 900 x 850 | 1400 x 1010 x 975 |
| Weight (w/o water-cooled condenser)        | kg    | 140              | 230              | 240               |
| Colour                                     |       | RAL 9016         | RAL 9016         | RAL 9016          |







### **Control panel**

The CDP series touchscreen control panel helps you set up and monitor the following - and more - parameters:

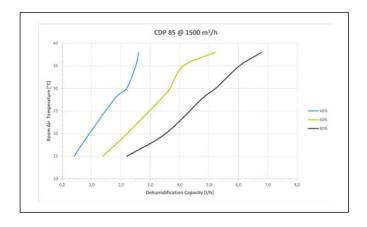
- Current and desired temperature
- Current and desired humidity
- Operational status indicator
- Menu access to a multitude of other settings
- On/off switch

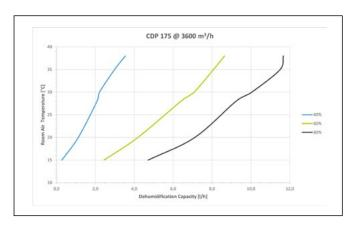
### Accessories

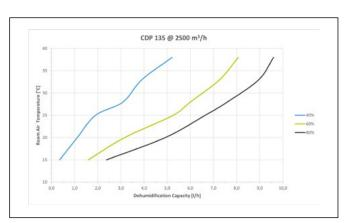
- Heating coil water, internal
- Remote controller , wireless
- 2 way valve
- Valve actuator
- Temp/RH sensor, 10 meter cable
- Anti-vibration stands
- Wall brackets



### Performance data



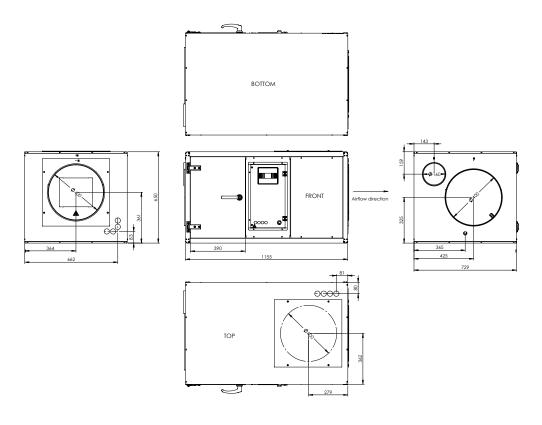


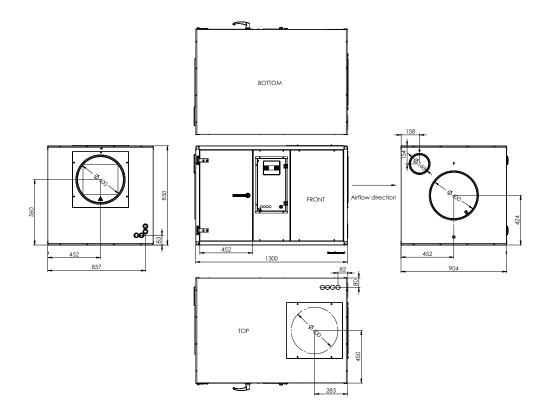






### **Product dimensions**

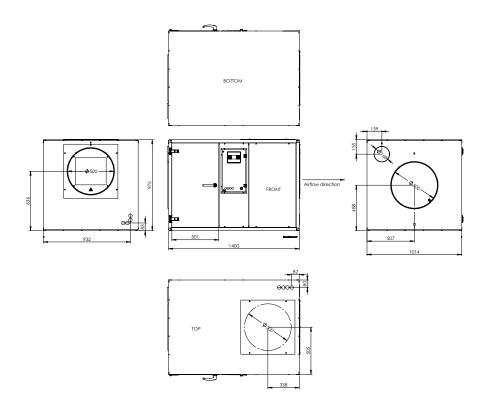








### **Product dimensions**







### DENMARK

**Dantherm Denmark A/S**DK-7800 Skive
+45 96 14 37 00

sales.dk@danthermgroup.com

### **UNITED KINGDOM**

Dantherm Group Ltd Maldon CM9 4XD +44 (0)1621 856611 sales.uk@danthermgroup.com

### **SWEDEN**

Dantherm Group AB 602 13 Norrköping +46 (0)11 19 30 40 sales.se@danthermgroup.com

### **GERMANY**

Trotec GmbH 52525 Heinsberg +49 2452 962-0 vertrieb.de@danthermgroup.com

22844 Norderstedt +49 40 526 8790 sales de@danthermgroup.co

#### ITALY

Dantherm Group S.p.A. 37010 Pastrengo (VR) +39 045 6770533 sales.it@danthermgroup.com

### **SWITZERLAND**

Dantherm Group AG CH-5405 Baden Dättwil +41 43 500 00 50 sales.ch@danthermgroup.com

### FRANCE

Dantherm Group SAS 69694 Vénissieux Cedex +33 4 78 47 11 11

+33 3 90 29 48 18 sales.fr@danthermgroup.com

### **POLAND**

Dantherm Group Sp. z o.o. 62-023 Gądki +48 61 65 44 000 sales.pl@danthermgroup.com

#### **SPAIN**

Dantherm Group SP SAU 28108 Alcobendas, Madric +34 91 661 45 00

46980 Paterna, Valencia +34 961 524 866 sales.es@danthermgroup.com

### **NORWAY**

Dantherm Group AS 3138 Skallestad +47 33 35 16 00 sales.no@danthermgroup.com

| Dealer: |  |
|---------|--|
|         |  |
|         |  |
|         |  |
|         |  |
|         |  |
|         |  |